

## 50/60 Hz Current Sensors – CS60 Series

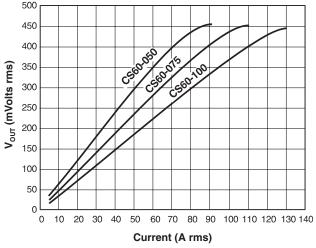


The CS60 series is designed tomeasure current from 5 to 100 Arms. Applications include sensing branch circuit overload and detecting load drop or shutdown. The sensor functions as the encapsulated secondary of a current transformer, while the conductor carrying the current to be measured serves as the "one turn primary." Sensitivity may be enhanced by increasing primary turns.

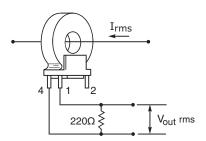
These parts are mountable on printed circuits and have a third terminal added for mechanical stability.

Samples of these and other current sensors are available for evaluation. To request samples, contact Coilcraft or visit www.coilcraft.com.

## **Typical Response**



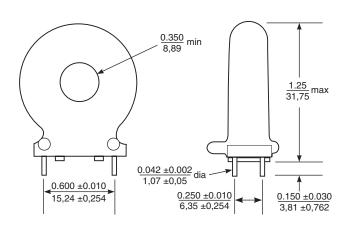
## **Typical Circuit**

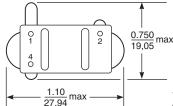


Part number	Sensed current ( <b>I</b> rms)	V <sub>out</sub> tolerance
CS60-050L	5-50 A rms	±10%
CS60-075L	5-75 A rms	±10%
CS60-100L	5-100 A rms	±10%

(For sensed current below 10 A rms, see CS60-010 data sheet)

- 1. Operating temperature range  $-40^{\circ}$ C to  $+85^{\circ}$ C.
- 2. Electrical specifications at 25°C.





Weight: 13.8 - 15.4 a Terminations: Tin-silver over copper

Specifications subject to change without notice.

Revised 02/01/05

Coilcraft

Please check our website for latest information. Document 134